# **OUR PEOPLE MAKE THE DIFFERENCE!**



#### TRUST YOUR SECURITY NEEDS TO THE COMPANY THAT'S BEEN DOING IT SINCE 1977 **THE COMPANY THE PRODUCT THE SUPPORT**

to satisfy our customers, but to amaze them!!"

Superior Door & Gate Systems Ltd. has been the premier source of perimeter security solutions since 1977. Our unparalleled expertise allows us to provide you with an integrated solution customized to best satisfy your security needs, including design, fabrication, installation and 24/7 service. An ongoing commitment to improving quality, reliability, and safety of all our products, combined with an emphasis on service has allowed Superior Door & Gate Systems Ltd. to maintain our premier position within the industry.

#### **THIS** is What We Do: **SERVICES DOOR PRODUCTS**

- Design
- Specifications
- Sales
- Installation
- Systems Integration
- Maintenance • Electrical Installation
- Welding Service
- Trenching Service
- Concrete Work
- Access Controls

#### **SUPERIOR FEATURES & BENEFITS:**

- IDEA Accredited
- Trained & Certified Installers
- Experienced Sales Force
- Bonding available where required
- \$25,000,000.00 Liability Insurance
- Our Workers have full WSIB coverage
- Electricians are members of IBEW Local 353
- Products that adhere to the LEED Program

"Our mission at Superior Door & Gate Systems Ltd. is not just Offering a complete range of Security Fencing, Driveway Security Gates, Pedestrian Security Gates, Gate Operators, beginning of the project, but includes providing Traffic & Parking Systems, Security Bollards, Forced Entry maintenance and emergency service whenever required. Resistant & Anti Terrorist Equipment, High Performance Doors. Door Operators, and Dock Equipment. We also offer a full line available 24 hours per day, 7 days per week. Our desire and of Access Controls & Video Surveillance Equipment plus the construction work required to Integrate all the components to guality workmanship and service, while at the same time UL 325 requirements. Superior Door & Gate Systems can maintaining a cost effective approach to your ongoing deliver a turnkey solution and install your entire security system needs. Ask about our preventive maintenance service and needs including door and gate access locks and controls. From design/selection through to installation and ongoing service. Superior Door & Gate Systems is your turnkey solutions provider.

# Customer support is an ongoing concern, not only from the

Our Service Technicians are highly trained professionals. commitment is to provide you with the highest levels of benefits of having a service agreement.

### CALL Now! 416-620-7000

Crash Rated Barricades

• Crash Rated Bollards

• Retractable Bollards

• Removable Bollards

• Crash Rated Fencing

• Crash Rated Gates

• Vehicle Swing Barriers

• Vehicle Tilt-Up Barriers

• Portable Security Barriers

• Blast Resistant Guard Houses

• Bullet Resistant Guard Houses

#### **PERIMETER SECURITY** ANTI-TERRORIST EQUIPMENT

- Security Fencing
- Security Gates
- Four Folding Gates
- Parking Systems
- Access Controls
- Gate Operators
- High Speed Gates
- Anti Climb Fencing
- Anti Cut Fencing
- Tire Shredding Spikes
- Light & Camera Poles

- Canadian Welding Bureau (CWB) Certified Welding Company
- Technicians & Installers are members of Iron Workers Local 721
- In Business Since 1977
- Service & Repairs 24/7

#### DESIGN + SALES + TURNKEY INSTALLATIONS + MAINTENANCE + SERVICE & REPAIRS 24/7 CANADIAN WELDING СШВ ECRA/ESA Electrical Safety Authorit # 7006628 DOOR & GATE SYSTEMS LTD BBB. (416) 620-7000 SUPERIORGATES.CA SALES@SUPERIORGATES.CA





## WE DO IT ALL!

Installation

- Consulting Services
- Trenching/Backfilling • Designs & Drawings
  - Concrete & Masonry Work
    - Pillars
- System Integration & Specification Support

• Ventilated Doors • Fire Rated Doors • High Speed Doors

Overhead Doors

Dock Equipment

• Crane Way Doors

• Bi-Folding Doors

• Four Folding Doors

• Hangar Doors

- Crash Rated Doors
- Bullet Resistant Doors
  - Better Business Bureau Accredited
  - ESA/ECRA Licensed Electrical Contractor
  - Compliance with all Government and Industry Regulations
  - 35 Fully Equipped Radio & GPS Dispatched Service Trucks

- Swing Gate Operators
- Slide Gate Operators
- Custom Operators
- Pillars Steel & Masonry
- Telephone Entry Systems
- Access Controls
- Safety Accessories
- System Integration
- Turnkey Installations
- Service & Repairs 24/7

- Welding & Fabricating Conduit & Electrical Wiring

Access Controls

SUPERIOR GATES.CA

- Video Surveillance
- Turnkey Installations
- Service & Repairs 24/7

# **CUPERIOR SWING & SLIDE ACCESS SYSTEMS**

(416) 620-7000 SINCE SUPERIORGATES.CA 1977

# UPERIOR ACCESS CONTROLS

### SYSTEM SEQUENCE Entry:

As the vehicle approaches the gate entrance, the driver can push the button on the radio transmitter. This transmits an impulse to actuate the gate operator which opens the gate. A digital keypad, key switch, card reader, push buttons, intercom systems, telephone systems, facial recognition readers, cellular phones can also be used. Cellular phones can open the gates from anywhere in the world. For frequent users a blue tooth reader or vehicle identification windshield tags can be used without requiring codes or help from anyone.

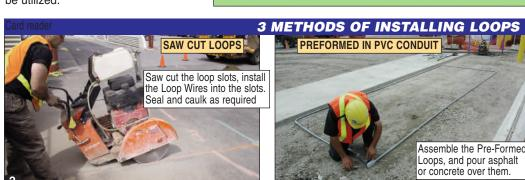
As the vehicle goes through the opening, it passed over the exterior vehicle sensing loop and interior vehicle sensing loop, creating an impulse to hold the gate open. When the vehicle sensing loops have been cleared, the timer, after a pre-set period, sends a signal to the gate operator to close the gate.

If the gate is closing as the vehicle reaches the vehicle sensing loop area, the gate will reverse to the open position and the timer automatically resets.

#### Exit:

From inside the fence line, a vehicle approaches the gate and passes over the interior free exit vehicle sensing loop. This transmits an impulse that actuates the gate operator and opens the gate. As the vehicle passes over the vehicle sensing loops, an impulse is transmitted to hold the gate open. When the vehicle clears both vehicle sensing loops, the timer, after a pre-set period, sends an impulse to the gate operator to close the gate.

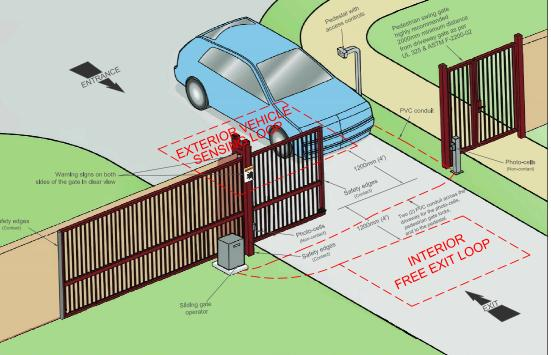
In a controlled exit, the interior free exit vehicle sensing loop is programmed not to open the gate on vehicle approach. For controlled exit, an intercom system, telephone system, cellular phone system, digital keypad, card reader, facial recognition reader, key switch, blue tooth reader, vehicle identification windshield tag can again be utilized.





### **CONTROLLED ACCESS WITH SLIDING GATE**

**CONTROLLED ACCESS WITH SWING GATE** 


















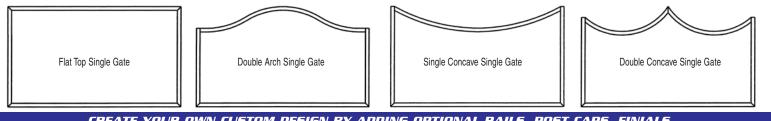
(416) 620-7000 SINCE SUPERIORGATES.CA



ance and

Superior Gate Systems offers a complete line of Swing gates, Sliding Gates, and Pedestrian gates that offer privacy and security in a wide variety of styles designed to compliment any setting and enhance both residential and commercial properties. Superior Gates are custom made

**CUSTOM GATES — DESIGN YOUR OWN GATE** Choose one of the following standard gate frames that best suits your home or draw your own custom frame.

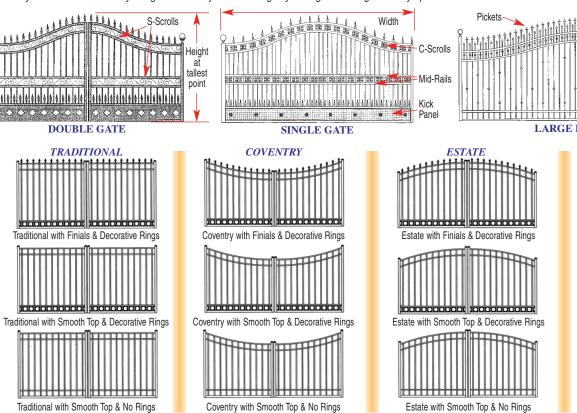


## CREATE YOUR OWN CUSTOM DESIGN BY ADDING OPTIONAL RAILS, POST CAPS, FINIALS, RINGS AND SCROLLS. A WIDE VARIETY OF POWDER COAT FINISHES AVAILABLE.



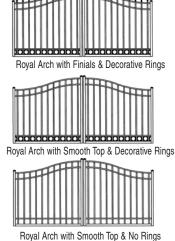
#### **SWING GATES**

Superior Door & Gate Systems Inc. offers a complete line of swing gates that offer security, privacy in a multitude of styles to complement any setting and enhance your property. Pick a style from one of our many designs or create your own design by adding and mixing our many options.




Picket Spacing LARGE DOUBLE GATE



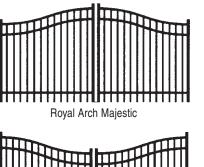


to precisely fit your opening. They can be built using our residential, commercial or industrial standard materials or you can pick a style from our many designs. You can create your own one of a kind custom design gate by adding and mixing our many options.



#### **GATE STYLES**

Superior Door & Gate Systems Ltd. offers a complete line of swing and slide gates that offer security, privacy in a multitude of styles to complement any setting and enhance your property. Pick a style from one of our many designs or create your own design by adding and mixing our many options.






**Coventry Majestic** 

#### **SLIDING GATES**

Superior Door & Gate Systems Inc. offers sliding gates in a wide variety of models and styles. Sliding gates are available in any width and height. Each gate is designed and engineered for every application. Every gate is fully welded with heavy framework to eliminate deflection and sagging.





ALL OUR DOORS, GATES, AUTOMATIC OPERATORS AND ACCESSORIES ARE MANUFACTURED AND INSTALLED TO THE STANDARDS DEVELOPED BY UNDERWRITER'S LABORATORIES (UL 325) AND ASTM INTERNATIONAL



SUPERIORGATES.CA

🕐 WE DO IT ALL! Sales, Installation, Trenching, Electrical, Access Controls, Concrete Work, Systems Integration & 24/7 Support



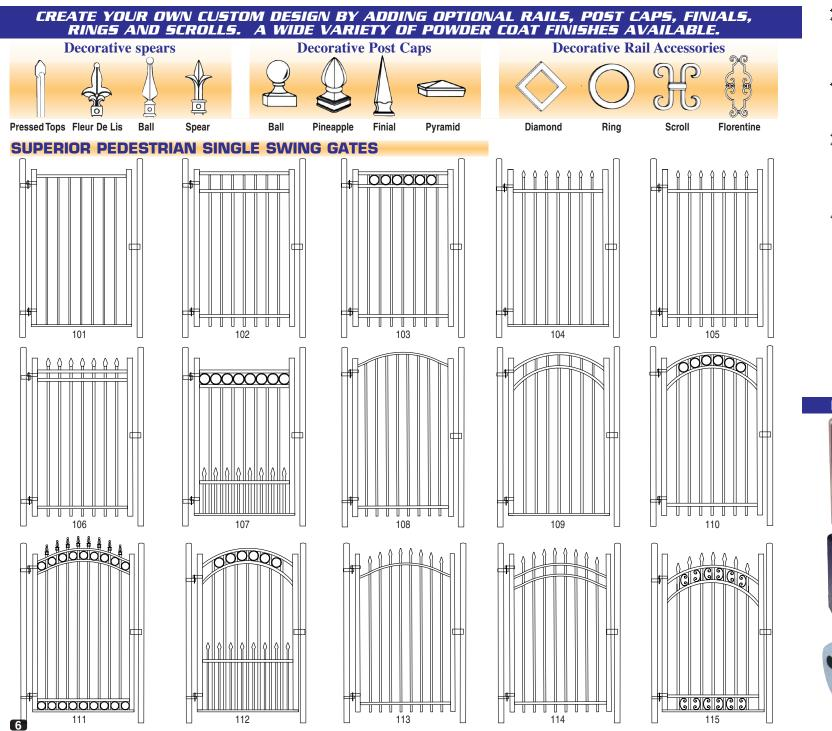


#### (416) 620-7000 UPERIOR PEDESTRIAN GATE STYLES & PANEL OPTIONS **SINCE** SUPERIORGATES.CA



#### SUPERIOR PEDESTRIAN GATES


Pedestrian Gates are available in many styles & shapes. Gates can be fabricated to match your driveway gates or you can create your very own customized one-of-a-kind gate. A wide variety of locks, electric strikes and digital pads are available to suit your specific needs.



# UPERIOR PEDESTRIAN GATE STYLES & PANEL OPTIONS Style 114 Style 102 SUPERIOR PEDESTRIAN DOUBLE SWING GATES • T T T Classic Arched Double Swing Gates

Majestic Arched Double Swing Gates

╢<del>╶╗╗╗╗╗╗╗╗╗</del>╢╟<del>╗╗╗╗╗╗╗╗</del>╢╢<mark>╸</mark>╦╖╸

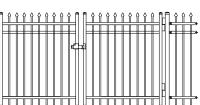


Anti-Climb, Welded Wire, Double Swing Gates

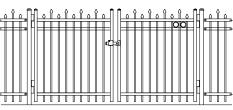
### HARDWARE, ACCESSORIES & LOCKS








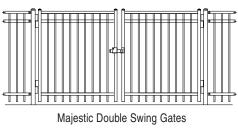
Classic Double Swing Gates

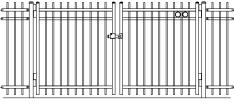


Warrior Double Swing Gates




Anti-Climb, Triple-Pointed Splayed Spear Tip, Double Swing Gates





Genesis Double Swing Gates



Anti-Climb Semi-Privacy Double Swing Gates



# UPERIOR Swing Gate Operators

AVAILABLE FOR EVERY MAKE, SIZE AND STYLE GATE

Superior Gate Operators are available for every type and style of driveway and pedestrian gates made. Whether your needs are Residential or Commercial, our line of Gate Operators and Access Control Systems provide a variety of access solutions that best serves your specific needs while never compromising the safety and security you desire.



#### PILLAR MOUNTED RESIDENTIAL SCREW DRIVE TYPE Model: Superior Screw Drive Gate Operator

(416) 620-7000

SUPERIOR GATES.CA

**SINCE** 

L'7/7/

- Screw drive
- Gate post mounted
- Maximum traction/thrust force up to 300 daN
  Voltages: 115/230 single phase
  Maximum cycles: 20/45 cycles/hour

- Maximum single gate leaf width up to 5m [16'-0"]
  Maximum single gate leaf width up to 400Kg [800lb]
- Soft start/soft stop
- Adjustable timers
- Key operated manual release

#### PILLAR MOUNTED RESIDENTIAL CRANK TYPE

- Model: P-M Superior Crank Swing Gate Operator
- Heavy duty steel crank arms
- Available with Hydraulic or Mechanical drive
- 1/2 HP. 3/4 HP and 1 HP Motors
- Voltages: 115/230 volt single phase
- Suitable for maximum single gate leaf width up to 4000mm
- Maximum single gate leaf weight up to 800 kg.
  Maximum cycles: 20/45 cycles/hour
- Adjustable timers
- Emergency release disconnect

#### BELOW GROUND RESIDENTIAL TYPE

#### Model: Superior B-G Swing Gate Operator

- Available with Hydraulic or Mechanical drive
- 1/2 HP, 3/4 HP and 1 HP Motors
- Voltages: 115/230 volt single phase
- Below ground installation
- Suitable for maximum single gate leaf width up to 4000mm
- Maximum single gate leaf weight up to 800 kg.
  Maximum cycles: 20/45 cycles/hour
- Adjustable timers
- Emergency release disconnect

# UPERIOR Swing Gate Operators AVAILABLE FOR EVERY MAKE, SIZE AND STYLE GATE

Every Automatic Gate Installation has special requirements based on traffic flow, hours of operation, type of business, personnel and many other factors. All our designs, estimates, installation & maintenance is done to the standards developed by Unerwriter's Laboratories (UL 325) and ASTM F2200-02 Standard. You can count on it!







#### AVAILABLE OPTIONS:

Solar Power DC Motors

DC-Powered Battery Back Up • Power Line Surge/Spike Protection

PAD MOUNTED TYPE SHOWN IN CLOSED POSITION

WE DO IT ALL!

10

- CONSULTING SERVICES TURNKEY INSTALLATIONS

Conduit & Electrical Wiring • CONCRETE WORK

• Welding & Fabrication • Access Controls

• Systems Integration SERVICE & REPAIRS 24/7

PILLAR MOUNTED CRANK TYPE SHOWN IN CLOSED POSITION

• Designs & Drawings • Trenching & Backfilling

BELOW GROUND TYPE TYPE SHOWN IN CLOSED POSITION

(416) 620-7000 SUPERIORGATES.CA



# AVAILABLE FOR EVERY MAKE, SIZE AND STYLE GATE

SUPERIORGATES.CA

#### PAD MOUNTED COMMERCIAL/INDUSTRIAL SLIDE TYPE Model: Superior C-D Slide Gate Operator

- Chain Drive
- 1/2 HP, 3/4 HP, 1 HP, and 2 HP Motors
- Voltages: 115/230 volt single phase or 208/230/460/575 volt three phase
- Suitable for maximum single sliding gate width up to 15m (90').
- Maximum single slide gate leaf weight up to 1130kg (2500 lb).
- Maximum Cycles: continuous
- Adjustable timers
- Gate speed 300mm per second
- · Emergency release disconnect

#### PAD MOUNTED RESIDENTIAL/COMMERCIAL SLIDE TYPE

#### Model: Superior R-D Slide Gate Operator

- Rack Drive
- Maximum traction/thrust force up to 2500 daN
- 1/2 HP, 3/4 HP, 1 HP, and 3 HP Motors
- Voltages: 115/230 volt single phase or 208/230 volt three phase
- Heavy duty worm gear reducer
- Suitable for maximum single sliding gate width up to 30 meters.
- Maximum single slide gate leaf weight up to 3,500kg.
- Maximum Cycles: continuous
- Adiustable timers
- · Gate speed 300mm per second
- · Key operated manual release



• ANTI-TAILING DEVICES • HIGH SPEED MODELS

#### (416) 620-7000 SINCE UPERIOR SUPERIORGATES.CA 1977 Residential/Commercial Chain Link Fencing & Gates ECONOMICAL FENCING SOLUTION FOR PERIMETER SECURITY

Superior chain link fencing is your economical solution for securing and defining property lines as well as protect and add value to your property. Chain link fabric, framework, fittings and gates are protected by zinc coating, which is a proven anti-corrosion technology used for more than 200 years. Offering a complete line of fencing with matching driveway gates, pedestrian gates and accessories for a quality system of lasting beauty and strength.



#### **GALVANIZED CHAIN LINK FENCE SYSTEMS**

- Hot Dipped Galvanized for Durability & Rust Prevention
- Class 1 Has 1.2 Ounces Of Zinc Per Sq. Ft.
- Class 2 Has 2.0 Ounces Of Zinc Per Sq. Ft.
- Available Mesh Sizes: 3/8", 1/2", 5/8", 3/4", 1", 1-3/4", 2"
- Consistently Meets ASTM Specifications
- Complete Line Of Matching Gates Available
- 200 Years Of Proven Effectiveness
- Lower Long-Term Costs
- Economical
- 15 Year Warrantv
- Maintenance Free

#### **COLOUR COATED CHAIN LINK FENCE SYSTEMS**

- Colour Coated Chain Link Fence
- Won't Chip, Peel Or Fade Never Needs Painting
- Affords Double Protection Over Galvanizing
- Durable And Long Lasting
- Economical
- Available Mesh Sizes: 3/8", 1/2", 5/8", 3/4", 1", 1-1/4", 1-3/4", 2"
- Choose From 3 Complete Matching Colour Systems
- Available With Green, Brown & Black PVC Colour Coatings
- Available In All 3 Classes Meeting ASTM Specifications
- Class 1 PVC Coating Extruded Over Zinc-Coated Steel Wire
- Class 2a PVC Coating Extruded And Bonded Over Zinc Coated Steel Wire
- Class 2b PVC Coating Fused And Adhered To Zinc-Coated Steel Wire
- Maintenance Free







#### WE DO IT ALL!

12

- Perimeter Fencing
- GALVANIZED FINISH
- PVC Colour Coated
- PRIVACY SLATS • Dog Kennels

- • SNOW FENCE ENCLOSURES
  - Farm Fences
- DRIVEWAY GATES • Pedestrian Gates
- SERVICE & REPAIRS 24/7
- Wood can be shaped into an endless number of possibilities, limited only by your imagination.
- Straight Solid/Privacy Vertical Boards with Cap Top, Curved Fascia & Lattice Tor Straight Solid/Privacy Vertical Board on Board with Cap Top & Straight Fascia Straight Solid/Privacy Vertical Board on Board with Cap Tor & Curved Fascia

• TEMPORARY FENCE

• TENNIS COURTS



Wood has been the first choice of craftsmen for thousands of years due to its natural beauty and natural resistance to decay and insects. 13

UPERIOR ORNAMENTAL WELDED FENCING SYSTEM MONTAGE® Styles, Heights, & Panel Options



#### **For Any Enclosure**

Although most manufacturers still offer fences with almost a 4" space between pickets as their standard, these designs may put the safety of children or the containment of pets at risk, particularly with aluminum or vinyl (pvc) pickets that can flex 2-1/2 times more than steel. The condensed 3" picket-to-picket spacing of the Montage® Pool, Pet & Play® design exceeds most pool and playground safety codes, keeping pets and children contained without an undue increase over the cost of typical fences that try to economize with the wider spacing.

#### **For Any Climate**

Ameristar's maintenance-free "E-Coat" finishing process delivers the surface protection necessary for Montage® endurance in any dimate, hot or cold, wet or dry. Ameristar® employs the same cyclic testing technology used in the automotive industry to ensure that Montage® fences will not only endure harsh environments, but will withstand the repeated shifts in weather and temperature and the seasonal changes that amplify the extremes of the meteorological spectrum. The galvanized and e-coated fence system is backed by a 20 Year manufacturer's warranty.



1977



#### For Any Terrain

As land availability has become more and more scarce, architectural design and construction technology have progressed to enable new facility construction on rough and uneven terrain that was previously considered unfeasible for permanent structures. Montage® ATF® (All Terrain Fence) maintains its rigid strength, while adapting to slopes as severe as a 30 inch rise in an 8 foot run.

#### **For Any Project**

Montage® is crafted with an inherent beauty that adds a decorative touch to any residential landscape, whether an individual home, a gated community, or a series of multi-family dwellings. The rigid welded steel construction, enhanced with the Montage Plus® 3/4" picket, makes the fence system structurally suitable for commercial applications such as retail businesses, storage facilities, schools, health care facilities and golf courses and recreational parks.



# Standard Montage™ or Deluxe Montage Plus™

In addition to the stout Montage™ fence system suitable for most applications, Ameristar<sup>TM</sup> offers the deluxe Montage Plus<sup>™</sup> for applications requiring extra strength or a more substantial look.

Montage®	Montage Plus®				
Steel	Steel Steel				
5/8" Square	3/4" Square				
0.790" x 0.075" Top 1.235" x 0.075" Sides	1.4375" x 0.072" Top 1.500" x 0.072" Sides				
2" Square	2-1/2" Square				
Welded	Welded				
	Steel 5/8" Square 0.790" x 0.075" Top 1.235" x 0.075" Sides 2" Square				



#### **Flush Bottom Rail** For some applications like pools, a flush bottom rail may be necessary to meet local building codes or simply to meet an aesthetic preference.

#### Pool, Pet & Play<sup>®</sup> 3" **Spacing**

In many cases related to pools, pets, or children, a narrower space may be required for safety or containment. The Pool, Pet & Play<sup>®</sup> design offers the optional 3<sup>"</sup> space.





### **Majestic**<sup>™</sup>

#### Modern Beauty

Majestic's flush top rail projects a clean, streamlined look that make it one of the most popular styles in the Montage family. Single, double and arched walk gates that perfectly match this fence style are available as well.

- 2-rail panels in 3', 3-1/2', 4' and 5' heights, with a standard or flush bottom rail
- 3-rail panels in 3', 3-1/2', 4', 5' and 6' heights, with a standard or flush bottom rail
- (4-1/2') panels available with flush bottom rail only)



### Warrior™

**Taditional** Character

Alternating picket heights coupled with each picket culminating into an arrow-pointed spear, give the Warrior style a distinctive look that is a hallmark of wrought iron fencing. Single and double swing gates that perfectly match this fence style are also available.

- 2-rail panels in 3', 3-1/2', 4' and 5' heights, with a standard or flush bottom rail
- 3-rail panels in 3', 3-1/2', 4', 5' and 6' heights, with a standard or flush bottom rail



(416) 620-7000 SUPERIORGATES.CA

197

#### **Classic<sup>™</sup>**

Simeless Elegance

Classic style features extended pickets that culminate to an arrow-pointed spear capture the beautiful look of old style wrought iron fencing. Single, double and arched walk gates that perfectly match this fence style are also available.

• 2-rail panels in 3', 3-1/2', 4' and 5' heights, with a standard or flush bottom rail

• 3-rail panels in 3', 3-1/2', 4', 5' and 6' heights, with a standard or flush bottom rail





## Genesis™

#### Creatively Distinct

Genesis style's extended flat-topped pickets serve as a foundation for your choice of accent finials providing a customized design. Single, double and arched walk gates that perfectly match this fence style are available as well.

- 2-rail panels in 3', 3-1/2', 4' and 5' heights, with a standard or flush bottom rail
- 3-rail panels in 3', 3-1/2', 4', 5' and 6' heights, with a standard or flush bottom rail



#### **Crescent**<sup>™</sup> Sophisticated Charm

Crescent style is a unique old world look with pressed-spear pickets protected by arched steel loops. Single and double swing gates that perfectly match this fence style are also available. (Not rakeable).

- 2-rail panels in 3', 3-1/2', 4' and 5' heights, with a standard or flush bottom rail
- 3-rail panels in 3', 3-1/2', 4', 5' and 6' heights, with a standard or flush bottom rail

#### STYLED TO ADD VALUE TO ANY PROPERTY



(416) 620-7000 SINCE SUPERIORGATES.CA 1977

Superior Gate Systems offers a complete range of Perimeter Security Products, Service and People Expertise. Superior is your one stop shop for Excavation, Trenching, Rebar Installation, Structural Steel Works, Underground Conduit Installation, Forming, Concrete Work, Pillar installations with a wide variety of Stone, Brick and other materials to compliment curb appeal. We pride ourselves in the installation of all the conduit



• Consulting Services • DESIGNS & DRAWINGS

16

• SPECIFICATION SUPPORT

• PILLARS • PRECISE INSTALLATIONS • TRENCHING & BACKFILLING CONCRETE & MASONRY WORK

• CONSULTING SERVICES • DESIGNS & DRAWINGS

• SPECIFICATION SUPPORT

**CUPERIOR PILLAR5** 

(416) 620-7000 SINCE SUPERIORGATES.CA



required for the project plus additional conduit and wiring for future possible additions such as Lights, Cameras, Plugs for Electric Cars etc., so that you will never have to trench again. All of this is done right because it's done by one contractor with one responsibility and with inspection permits under the scrutiny of the Electrical Safety Authority (ESA)





Style 117



Style 127



Style 137









Style 138





Style 119



Style 139 SUPERIORGATES

• TRENCHING & BACKFILLING • CONCRETE & MASONRY WORK



# UPERIOR TURNKEY INSTALLATIONS WITH STEEL POSTS

(416) 620-7000 SuperiorGates.ca SINCE 1977

Superior Gate Systems offers a complete range of Perimeter Security Products, Service and People Expertise. Superior is your one stop shop for Excavation, Trenching, Rebar Installation, Structural Steel Works, Underground Conduit Installation, Forming, Concrete Work, Pillar installations with a wide variety of Stone, Brick and other materials to enhance curb appeal. We pride ourselves in the installation of all the conduit required for the project



1) Excavate 1200mm [4 ft.] deep for both gate posts and across the driveway. Pour 200mm [8" ] Concrete Foundation Base



2) Install heavy duty Steel Posts by bolting to the Concrete Foundation Base to support the Heavy Gates.



3) Weld Steel Hinge Extensions, Motor Brackets, Photo-Cell and Light Extension Brackets. Install PVC Conduit for Power, Controls, Safety Equipment and Communication.



1) Excavate 1200mm [4 ft.] deep for both gate pillars and across the driveway. Pour 200mm [3" ] Concrete Foundation Base. Install heavy duty Steel Posts by bolting to the Concrete Foundation base to support the Stone Pillars.



Driveway Finishes



4) Weld Steel Hinge Extensions, Motor Mounting Brackets. Install the Contro Panels, Junction Boxes, and Photo-Cells. Install the PVC Conduit for Controls, Safety Equipment, Lights, and spares for future use.





4) Install Wood Forming, Rebar work. Pour Concrete as required to suit Asphalt or Stone Driveway Finishes.



5) After concrete has cured, remove the Form Work and clean up. Install the Control Panels, Junction Boxes, and Photo-Cells. Install the PVC Conduit for Controls, Safety Equipment Lights, and spares for future use.



#### WE DO IT ALL!

18

Consulting Services Designs & Drawings

ENGINEERING Specification Support

- PILLARS Precise Installations
- TRENCHING & BACKFILLING CONCRETE & MASONRY WORK

 Welding & Fabrication CONDUIT & ELECTRICAL WIRING

WHEEL CHAIR ACCESS • Access Controls

# UPERIOR TURNKEY INSTALLATIONS WITH STONE PILLARS

(416) 620-7000 SUPERIORGATES.CA



plus additional conduit and wiring for future possible additions such as Lights, Block Heaters, Cameras, Plugs for Electric Cars etc., so that you will never have to trench again. All the conduit work is buried underground out of sight for esthetics and security. The complete iob from start to finish is done right because it's done by one contractor with one responsibility and with inspection permits from the Electrical Safety Authority (ESA)

Concrete as required to suit Asphalt or Stone

3) After concrete has cured, remove the Form Work, Clean Up and Back Fill.

5) Stone Masons install the Interior Block Work, and Exterior Stone Work. Pull all appropriate wiring for Power to Motors, the Control Panels, Junction Boxes, Including Lights, Vehicle Sensing Loops, Photo-Cells, and Cellular Phone Systems.

SUPERIORGATES 19





FIERCE VISUAL, PHYSICAL AND MENTAL DETERRENT

**TRAFFIC CONTROL** Superior Retractable Bollards are designed to enhance perimeter security protection, pedestrian safety, and vehicle access

management without creating the outward appearance of a fortress. The bollards can be operated as a group or independently from a single power source.



**BOLLARDS FOR EVERY APPLICATION** 





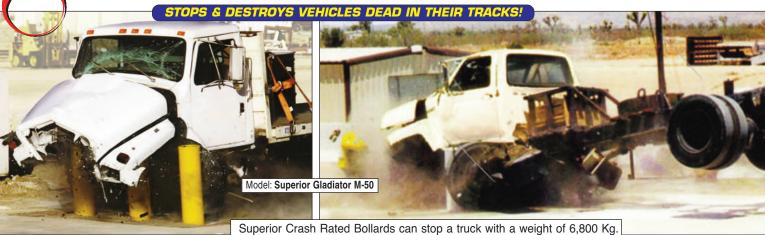
**PARKING CONTROL** Superior Bollards can be used for traffic & parking control or to prevent property damage, asset theft, and anti-terrorist attacks. Bollards can be operated with key switches, key pads, card readers, radio controls, and cell phones. The use of Superior Bollards have eliminated vehicle theft and unauthorized access into restricted areas.



Impenetrability, and stop even the best Hi-tech auto thieves.







### ADDI ICATIONS

		• WATE
• Rail Terminals	• Consulates	• Petro
SEAPORTS	• Embassies	• Feder
	<ul> <li>Munitions Depots</li> <li>Rail Terminals</li> </ul>	• RAIL TERMINALS • CONSULATES



### WE DO IT ALL!

• Consulting Services • Site Analysis • Trenching • Rebar Installation • Design • SALES 20 • Engineering

EXCAVATION

• De-Icing Cables • Turnkey Installations • Conduit Installation • Concrete Work • System Integration INSTALLATION 
 DRAINAGE
 ELECTRICAL WIRING
 ACCESS CONTROLS
 Service & Repairs 24/7





(416) **620-7000** 

SINCE

197/7

FIERCE VISUAL, PHYSICAL AND MENTAL DETERRENT

and allow free passage through the impregnable array of bollards.

going 80 Kph dead in its tracks with a maximum penetration of 1m.

er Treatment Plants • Court Houses • Power Plants ROLEUM REFINERIES 🔸 HISTORICAL SITES 🔸 FOOD PRODUCTION & PROCESSING • OTHER CRITICAL INFRASTRUCTURE RAL BUILDINGS MUSEUMS

# **CUPERIOR CAR TURNTABLES**



# UPERIOR CAR LIFTS

FOR TURNING CARS AROUND

Superior Car Turntables are designed to facilitate parking in spaces that pose limitations, such as a single entrance & exit. The turntables offer an economical and convenient parking solution, maximizing utilization of available space, generating smooth traffic flow and enable effortlesss parking.

Designed to accommodate a vast array of vehicles, including SUVs, sedans, and sport cars, our car lifts offers a minimum footprint and can be installed independent, or in a ganged column in both indoor and outdoor environments.













#### SPECIFICATIONS:

- Platform Diameter: 4m, 4.5m, 5m, 6m, 7m, 8m, 9m,
- Platform Material: Aluminum, steel, stone carpet, ceramic
- Turn Angle: 360 degrees continuously
- Carrying Capacity: 3,000 8,000 Kg. [6,600 to 17,540 lbs.] Controls: Remote control for any direction including stop

Л	nn	ЛТ	IS: .
А	PP	AII	5.

22

- DRIVEWAY TURNTABLES
- GARAGE TURNTABLES
- Commercial Parking SHOWBOOMS • ROTATING DISPLAYS • CABLE LAYING TURNTABLES
- CONSTRUCTION TURNTABLES LOADING DOCK TURNTABLES

• Motor Power: 1.5KW

• Type of Drive: Pin gear transmission

• Power Supply: 115V, 230V, 1 phase

- HEAVY TRUCK TURNTABLES

- Showrooms
- Lifting Capacity per Platform: 2,700 Kg. [5,950 lbs.] • Standard Lifting Heights: 2050mm [80.7"]
- Standard Platform Size: 2100mm [82.7"]
- Net Height: 3000mm [9.8"]

#### **APPLICATIONS:**

Residential Homes • APARTMENT BUILDINGS

SPECIFICATIONS:


- OFFICE BUILDINGS

- Low Profile Turntables











### FOR PARKING & STORAGE

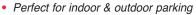
### **RESIDENTIAL PARKING & STORAGE**

- Perfect for indoor & outdoor parking
- Highly adaptable & customizable
- Ganged column design
- Can be used for drive-through parking
- Can be configured for tandem parking
- Driven by hydraulic cylinders & lifting chains
- Dynamic brake locking device
- Galvanized corrugated platforms
- Powder coat finishes
- CSA approved
- TUV compliant

#### **AVAILABLE OPTIONS:**

- Double width lifts
- Triple level lifts
- Higher capacity lifts
- Hot dipped galvanizing for outdoor use
- Three phase power supply
- Water proof galvanized cover for panel
- Water proof push buttons IP 54
- Vehicle detection photo-cells
- Vehicle detection limit switches

#### **COMMERCIAL PARKING & STORAGE**



- Highly adaptable & customizable
- Ganged column design
- Can be used for drive-through parking
- Can be configured for tandem parking
- Driven by hydraulic cylinders & lifting chains
- Dynamic brake locking device
- Galvanized corrugated platforms
- Powder coat finishes
- CSA approved
- TUV compliant

#### **AVAILABLE OPTIONS:**•

- Double width lifts
- Triple level lifts
- Higher capacity lifts
- Hot dipped galvanizing for outdoor use
- Three phase power supply
- Water proof galvanized cover for panel
- Water proof push buttons IP 54
- Vehicle detection photo-cells
- Vehicle detection limit switches

- Horse Power: 2 hp. 1.5kw
- Up/Down Travel Time: 52/45 seconds
- Power Supply: 230V 1 phase
- Platform Material: Aluminum checker plate

CONSTRUCTION

